

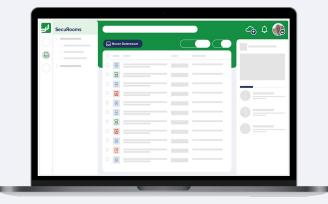
Quick start guide for users

FTAPI SecuRooms

Description

FTAPI SecuRooms enable secure and easy file sharing

- FTAPI SecuRooms = virtual data rooms, to store and share files from anywhere, securely and easily
- For large files up to 100 GB
- All data saved in the data rooms are encrypted automatically
- FTAPI SecuRooms can be operated on any device with a browser; no installation is necessary
- FTAPI SecuRooms is optimised for all devices, including tablet screen size







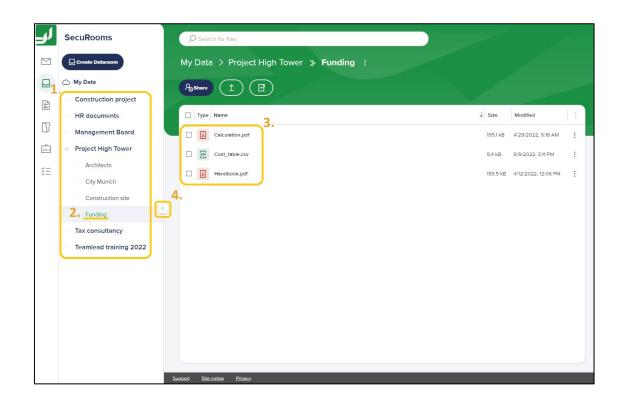




Data rooms, folders & files

Overview of user interface

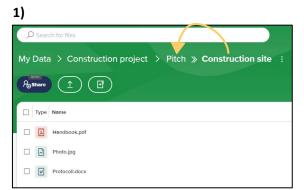
- 1. **List of all data rooms** to which you have access, in alphabetical order
- 2. **Sub-folder** of a data room; folder view = expandable/ collapsible
- 3. **List of all files** in the data room, in alphabetical order, with the option to sort in ascending or descending order, by name, file size or date of last edit
- 4. Option to **expand/collapse** page menu



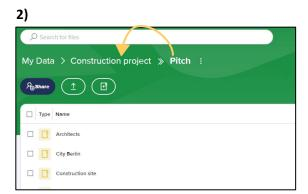


Navigating the data room

Folder structure and navigation within the data room



Navigate back to folders in the data room with a simple click of the mouse.



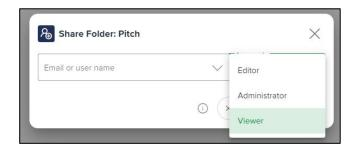
3)





Access roles

Data room permissions



- Data room permissions for individuals are controlled via access roles. Each access role features explicit permissions (see right)
- The access role is assigned upon sharing of the data room
- Your data room access role can be modified or removed by individuals with an 'Administrator' access role

- Viewer: Download file
- Editor: Download file, upload file, move file, delete file, create folder, delete folder
- Administrator: Download file, upload file, move file, delete file, create folder, delete folder, delete data room, modify data room permissions of other individuals, withdraw data room access from other individuals

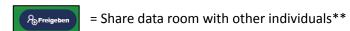


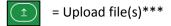
Manage data room

Key for available actions*



Key:



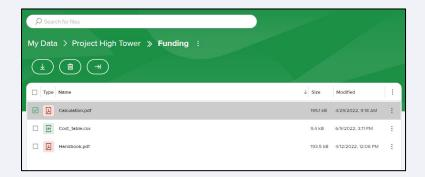




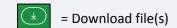
ftapi.com

Manage files

Key for available actions*



Key:







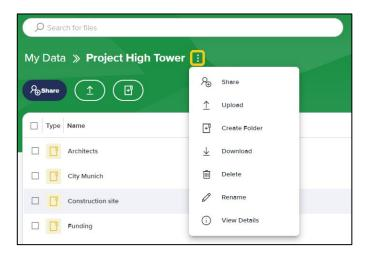
^{*}Available actions may vary, depending on the data room access role.

^{**}Action globally available to users, if activated by Admin for that purpose.

^{***}Files can also be uploaded to the data room using the 'Drag and Drop' function.

Manage data room

Data room context menu



- The context menu allows you to perform all standard actions and the following advanced actions in the data room:
 - Delete data room (including all files)
 - Download data room (all files)

Manage files

File context menu



 For files, the option is also available to perform actions using the context menu



Logging out & memory usage

Log out securely and easily and keep the overview

